

Parkway Elementary School

Family Survey

Spring 2022

Family	Home School	Home School			Student
composite	Connection A	Connection B	School Fit	School Safety	Experience
Scores	(Q 12, 15, 16)	(Q5-16)	(Q17-23)	(Q24-28)	(Q29-33)
Parkway	81%	89%	80%	86%	85%

Survey Metrics

Date Metrics	Deployment Metrics
--------------	--------------------

Start Date	1-Jun-22	Sent	27,165
End Date	11-Jul-22	Delivered	27,002
	ı	Bounced	163

Response Metrics

Completed 2,930
Unique Access Rate 10.85%
Incomplete 170
Incomplete Incl. in Report 4

Language AII



Name

Filtered Responses: (146)

Condition(s) C1: Q3.School Name is one of the following Parkway School

Logic Match All Condition(s)

PK Family

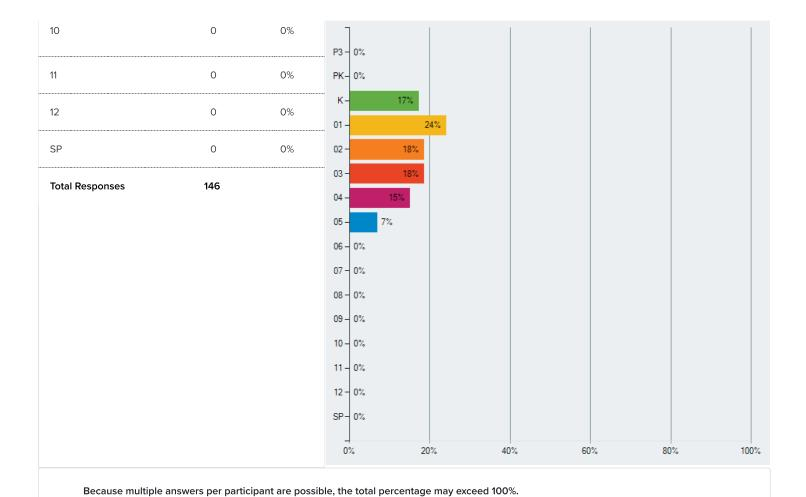
Bar Graph Report

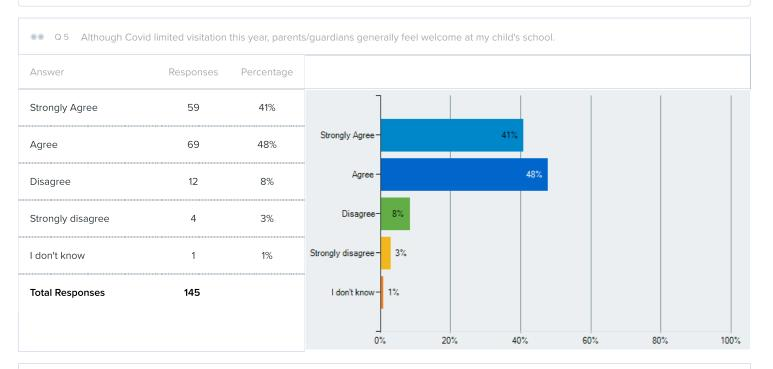
Q3 School Name				
Answer	Responses	Percentage		
Central Middle School	0	0%		
Community Connections	0	0%		
Cos Cob School	0	0%		
Eastern Middle School	0	0%		
Glenville School	0	0%		
Greenwich High School	0	0%		
Hamilton Avenue School	0	0%		
International School at Dundee	0	0%		

Total Responses	146						
			20%	40%	60%	80%	100
Windrose	0	0%					
Western Middle School	0	0%					
Riverside School	0	0%					
Parkway School	146	100%					
Old Greenwich School	0	0%					
North Street School	0	0%					
North Mianus School	0	0%					
New Lebanon School	0	0%					
Julian Curtiss School	0	0%					

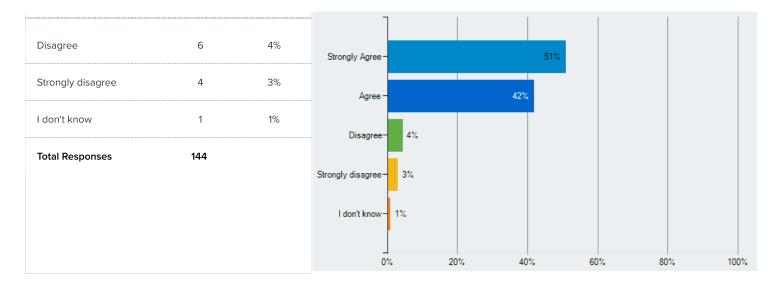
Because multiple answers per participant are possible, the total percentage may exceed 100%.

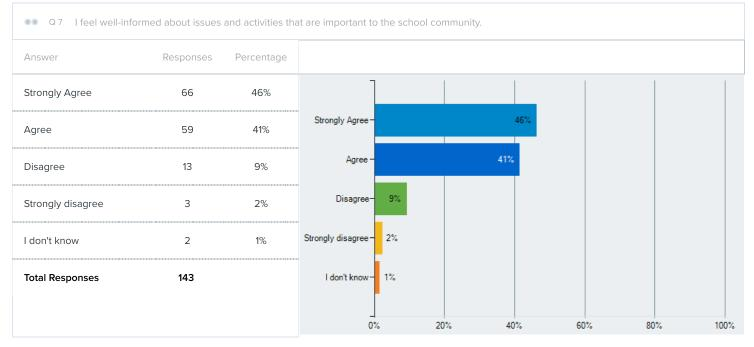
Q4 Grade		
Answer	Responses	Percentage
P3	0	0%
PK	0	0%
К	25	17%
01	35	24%
02	27	18%
03	27	18%
04	22	15%
05	10	7%
06	0	0%
07	0	0%
08	0	0%
09	0	0%

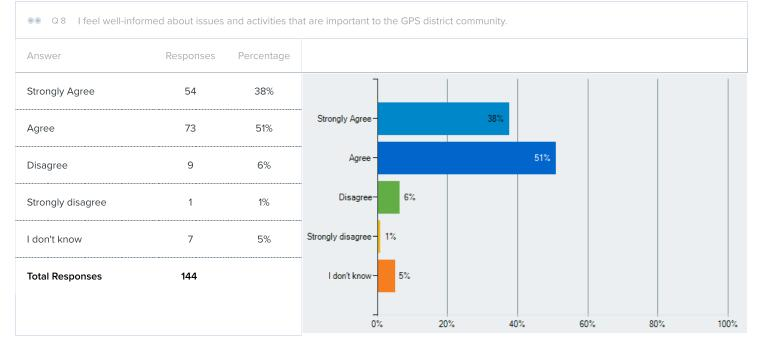




●● Q6 There is a mu	tual sense of respe	ct and cooperatio
Answer	Responses	Percentage
Strongly Agree	73	51%
Agree	60	42%







09	I know who	to reach	out to if I hav	e concerns	about my child.

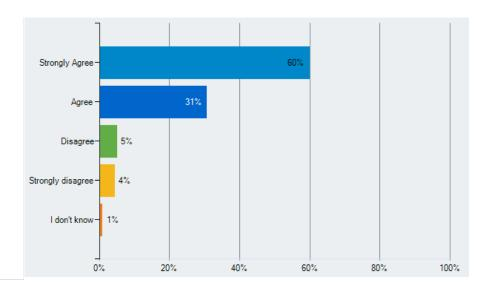
Answer	Responses	Percentage							
Strongly Agree	79	55%]						
Agree	64	44%	Strongly Agree -			55%			
Disagree	1	1%	Agree –			44%			
Strongly disagree	0	0%	Disagree-	1%					
l don't know	0	0%	Strongly disagree -	0%					
Total Responses	144		I don't know-	0%					
			0%	. 2	0%	40%	60%	80%	100%



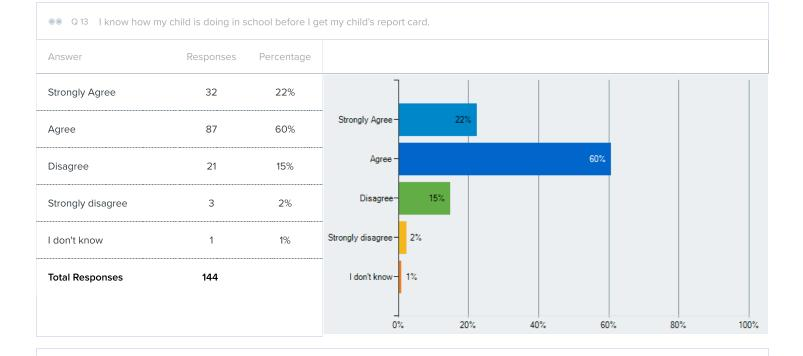
Answer	Responses	Percentage						
Strongly Agree	88	61%						
Agree	47	32%	Strongly Agree -			61%		
Disagree	7	5%	Agree -		32%			
Strongly disagree	3	2%	Disagree-	5%				
l don't know	0	0%	Strongly disagree -	2%				
Total Responses	145		I don't know – 0%	'				
			0%	20	% 4	0% 60	% 80	% 100%

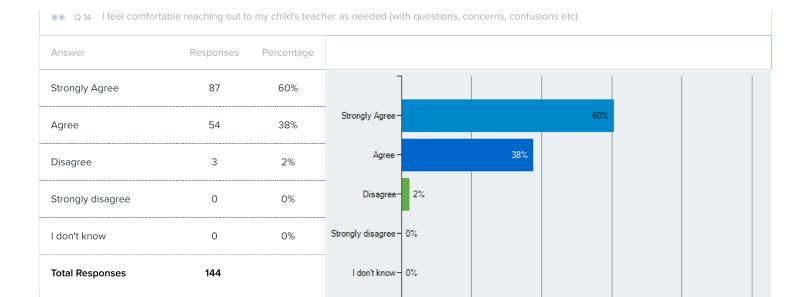
Q 11 The school administration is approachable and helpful.

Answer	Responses	Percentage
Strongly Agree	86	60%
Agree	44	31%
Disagree	7	5%
Strongly disagree	6	4%
l don't know	1	1%
Total Responses	144	









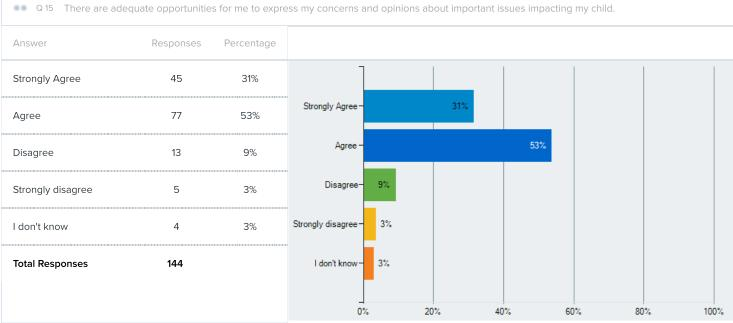
0%

20%

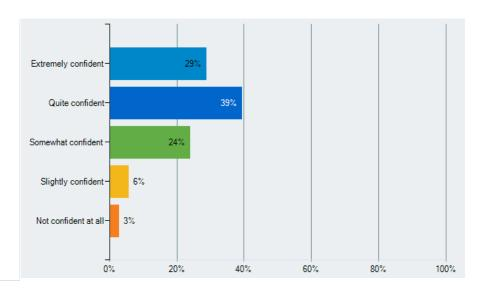
40%

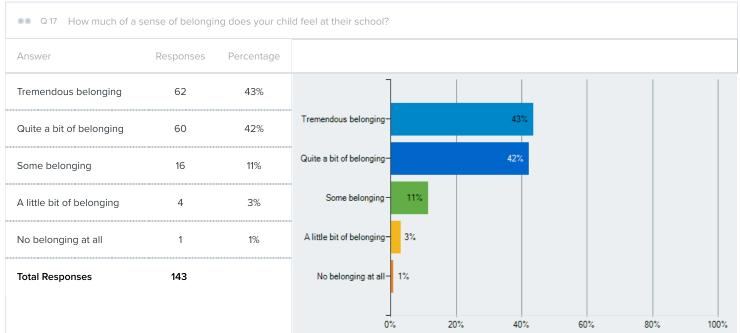
80%

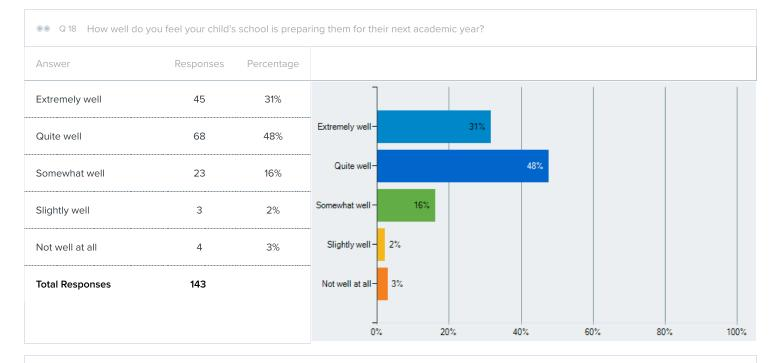
100%

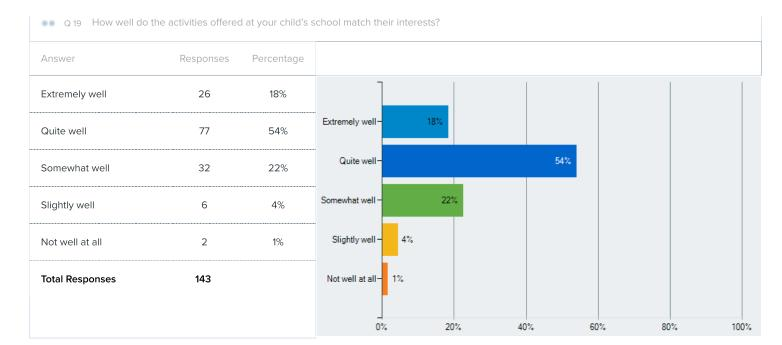


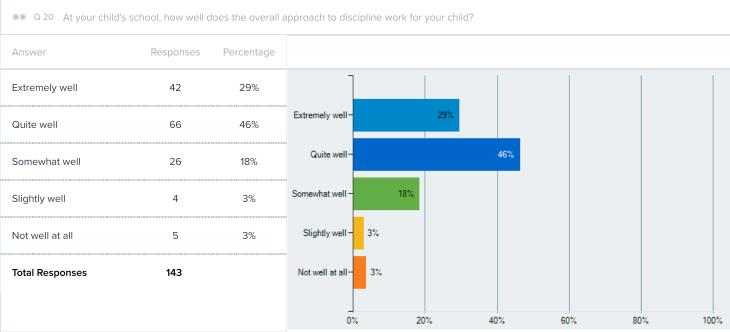
	are you in your ab	ility to support ye
Answer	Responses	Percentage
Extremely confident	41	29%
Quite confident	56	39%
Somewhat confident	34	24%
Slightly confident	8	6%
Not confident at all	4	3%
Not confident at all		3/0
Total Responses	143	



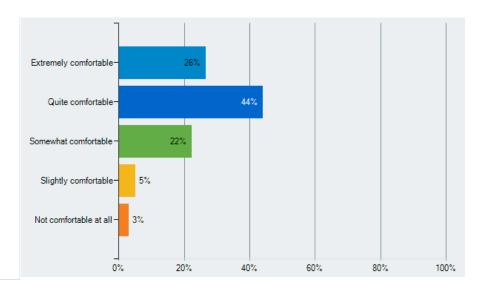


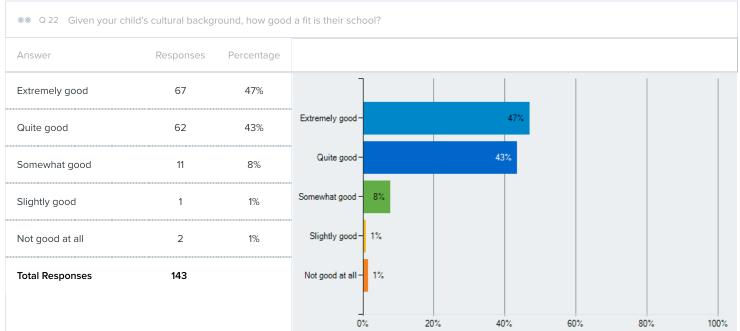


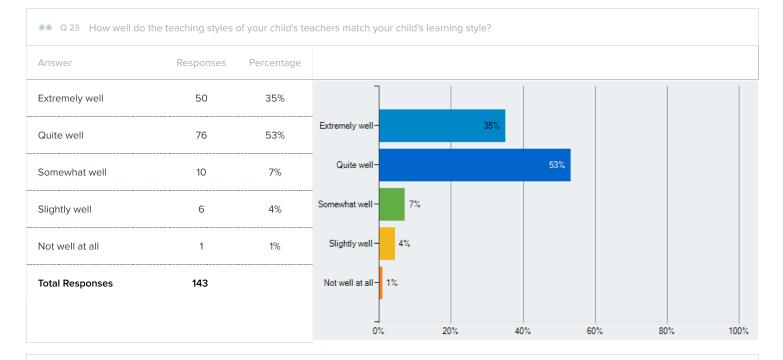




● Q 21 How comfortable	e is your child in	asking for help fi
Answer	Responses	Percentage
Extremely comfortable	38	26%
Quite comfortable	63	44%
Somewhat comfortable	32	22%
Slightly comfortable	7	5%
Not comfortable at all	4	3%
Total Responses	144	







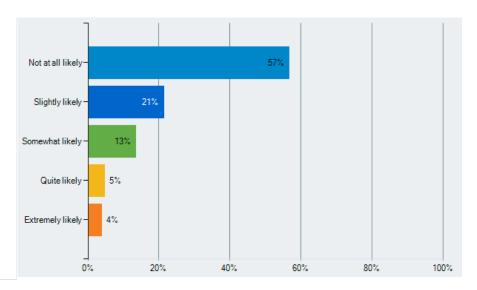


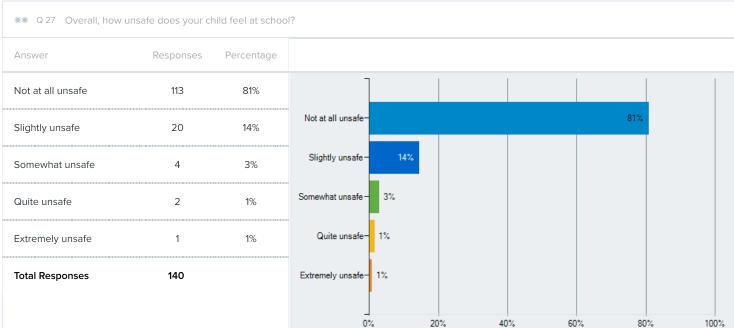
Answer	Responses	Percentage						
Almost never	63	44%						
Once in a while	41	29%	Almost never		44%			
Sometimes	19	13%	Once in a while-	29%				
Frequently	14	10%	Sometimes - 13%					
Almost always	6	4%	Frequently - 10%					
Total Responses	143		Almost always – 4%					
			0%	20%	40%	60%	80%	100%

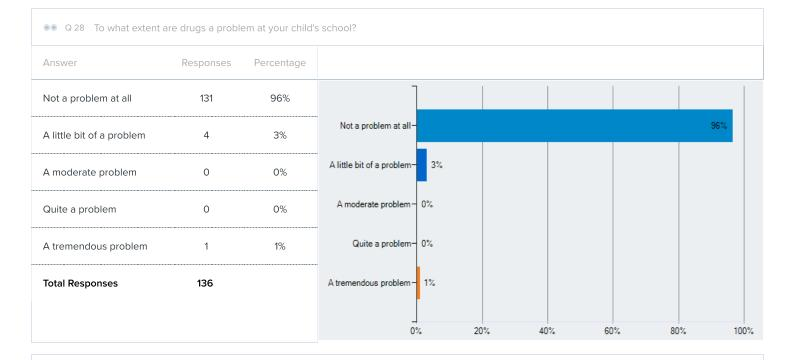
© Q 25 If a student is bullied at your child's school, how difficult is it for them to get help from an adult?

Answer	Responses	Percentage							
Not at all difficult	75	60%]						
Slightly difficult	29	23%	Not at all difficult –				60%		
Somewhat difficult	17	13%	Slightly difficult		23%				
Quite difficult	3	2%	Somewhat difficult-	13%					
Extremely difficult	2	2%	Quite difficult-	2%					
Total Responses	126		Extremely difficult-	2%					
			0%	•	20%	40%	60%	80%	10

Answer	Responses	Percentage
Not at all likely	72	57%
Slightly likely	27	21%
Somewhat likely	17	13%
Quite likely	6	5%
Extremely likely	5	4%
Total Responses	127	









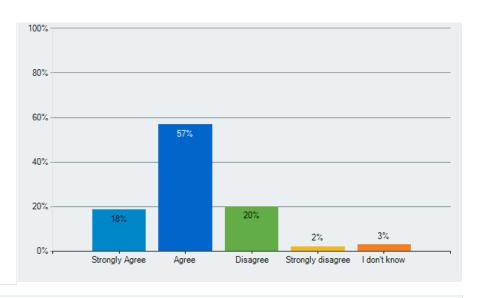
Answer	Responses	Percentage							
Strongly Agree	48	34%	_						
Agree	80	57%	Strongly Agree -		34%				
Disagree	8	6%	Agree -			57%			
Strongly disagree	1	1%	Disagree-	6%					
l don't know	4	3%	Strongly disagree -	1%					
Total Responses	141		l don't know-	3%					
			_						
			0	%	20%	40%	60%	B0%	1

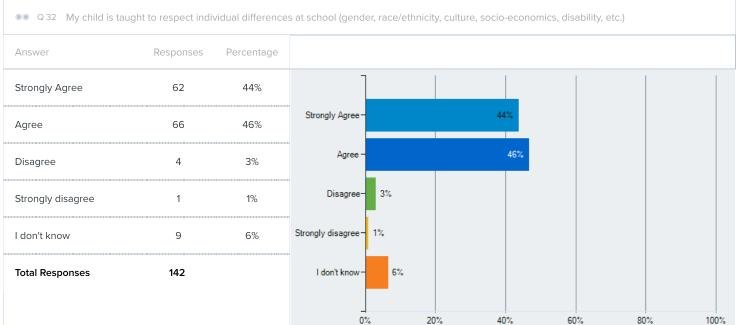


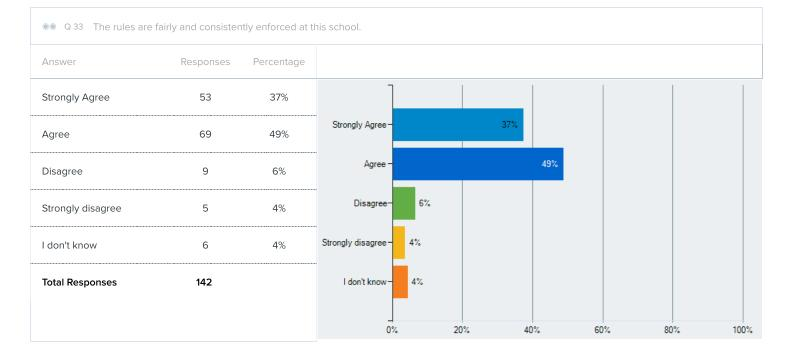
Answer	Responses	Percentage								
Strongly Agree	43	30%								
Agree	75	53%	Strongly Agree -		30%					
Disagree	9	6%	Agree -				53%			
Strongly disagree	2	1%	Disagree-	6%						
l don't know	12	9%	Strongly disagree-	1%						
Total Responses	141		I don't know-	9%						
			0.		200	4000	600		000	10
			U	/o	20%	40%	60%	. 0	0%	10

Q 31 My child is challenged to meet high expectations at this school.

Answer	Responses	Percentage
Strongly Agree	26	18%
Agree	80	57%
Disagree	28	20%
Strongly disagree	3	2%
l don't know	4	3%
Total Responses	141	







The total percentage may exceed 100% due to rounding errors.